

You have downloaded a document from RE-BUŚ repository of the University of Silesia in Katowice

Title: Bioindication of heavy metals pollution in the towns: Bedzin and Czeladz

Author: Aleksandra Nadgórska-Socha, Ryszard Ciepał, Marta Kandziora

Citation style: Nadgórska-Socha Aleksandra, Ciepał Ryszard, Kandziora Marta (2011). Bioindication of heavy metals pollution in the towns: Bedzin and Czeladz. "Ecological Chemistry and Engineering A" (2011, no. 5-6, s. 785-792)



Uznanie autorstwa - Użycie niekomercyjne - Bez utworów zależnych Polska - Licencja ta zezwala na rozpowszechnianie, przedstawianie i wykonywanie utworu jedynie w celach niekomercyjnych oraz pod warunkiem zachowania go w oryginalnej postaci (nie tworzenia utworów zależnych).







Vol. 18, No. 5–6 2011

Aleksandra NADGÓRSKA-SOCHA¹, Ryszard CIEPAŁ¹ and Marta KANDZIORA-CIUPA¹

BIOINDICATION OF HEAVY METALS POLLUTION IN THE TOWNS: BEDZIN AND CZELADZ

BIONDYKACJA ZANIECZYSZCZENIA METALAMI CIĘŻKIMI BĘDZINA I CZELADZI

Abstract: The analysis of heavy metals in plant leaves is suggested as a method for the identification of polluted areas. We determinted the following heavy metals: Zn, Pb and Cd concentrations in birch *Betula pendula* leaves, a common species found in urban parks and postindustrial areas in Poland. Samples of soil and birch leaves were collected in September 2007 from more and less polluted sites in Bedzin and Czeladz (Silesian province, southern Poland, 8 stands for each town). Concentrations of Zn, Pb and Cd in leaves and the upper layer of soil (0–10 cm) were determined. The heavy metal pollution of the investigated cities was on a comparable level. The obtained Cd and Pb concentrations in leaves were below the toxic range. Only Zn concentrations in some sites were higher than the level considered as toxic. Pb and Cd levels determined in the investigations exceed acceptable metal concentrations for soil in more stands in Bedzin.

Keywords: heavy metals, Betula pendula Roth., pollution

Foliage analysis has been used as a valid indicator of air pollution and in order to identify and possible polluted areas classification according to their pollution level [1–4]. Some investigations were performed on trees (common birch, *Betula pendula* Roth, Scots Pine, *Pinus sylvestris* L., Black Locust, *Robinia pseudoacacia* L., Sycamore Maple, *Acer pseudoplatanus* L., European Beech, *Fagus sylvatica* L., Norway Spruce, *Picea abies* (L.) Karst) and in the leaves of shrubs (Common Snowberry, *Symphoricarpos albus* (L.) Blake, Common Privet, *Ligustrum vulgare* L., White Syringa, *Philadelphus coronarius* L.) [5] in the Silesian towns, in Krakow, in municipal parks, in nature reserves and in the vicinity of industrial plants, to assess the heavy metal pollution level [4, 6–8]. Also the soil pollution with heavy metals such Zn, Cd, Pb, Cu and Cr was a concern. The soil contamination with metals results from local sources such as: industry, waste incineration, combustion of fossil fuels and traffic [9].

¹ Department of Ecology, University of Silesia, ul. Bankowa 9, 40–007 Katowice, Poland, phone: +48 32 359 19 92, email: aleksandra.nadgorska-socha@us.edu.pl

Common birch, *Betula pendula* Roth. is a pioneering species on dumps and other postindustrial areas [9, 10]. It is a common plant in the cities too. It is postulated to plant it in a town green areas such as parks and squares and in larger distances from traffic routes [11, 12]. The investigations were performed in Czeladz and Bedzin, which are the oldest towns in the Zaglebie Dabrowskie region (Silesian province, southern part of Poland) [13]. The town Czeladz is exposed to low emission, ambient concentration from neighbouring towns and in Bedzin from emitters such as the power plant "Lagisza", heat and power plant, non-ferrous plant and others [14]. The aim of this study was to assess contamination of Bedzin and Czeladz by measuring zinc, lead and cadmium bioaccumulation in birch *Betula pendula* Roth. leaves and their content in soil samples from the upper layer (0–10 cm).

Material and methods

The *Betula pendula* Roth. leaves and soil samples from the upper layer (0–10 cm) were collected in September 2007. The birch (*Betula pendula* Roth.) leaves were collected randomly from ten trees situated in parks, plantings next to roads and in the vicinity of emitters. In each town 8 investigation sites were established. These sites exhibited varied heavy metal contamination level.

The air dried soil samples, sieved on a 1mm sieve was used to determine pH values in H₂O. 10 g soil samples were extracted with 10 % HNO₃. The concentration of metals Zn, Cd and Pb was measured with the flame Atomic Absorption Spectrometry (AAS) method [15]. Soil pH was measured in water (1: 2.5 soil:water ratio) using a pH meter, and organic matter content (expressed in %) was estimated by Ostrowska's methods [15]. In order to determine the heavy metal concentration, the plant material was washed in tap and distilled water, dried in 105 °C to constant weight and ground to fine powder, then mineralized and dissolved in 10 % HNO₃. After filtration Zn, Pb, and Cd content was measured using the flame Atomic Absorption Spectrometry (AAS) [mg/kg d.m.] [15, 16]. The quality of the analytical procedure was controlled by using samples of the reference material in each series of analysis. (Certified Reference material CTA-OTL-1 Oriental Tobacco Leaves) All plant and soil samples were studied in six replications. The data were processed using software Statistica to compute significant statistical differences between samples (p < 0.05) according to Tukey's multiple range test and to compute Pearson's correlation coefficients. Figures 1-6 were drawn with the use of Surfer 8 program.

Results and discussion

Zn concentration in the upper layer soil sample was higher in Czeladz than in Bedzin It ranged from 60.5 (power station "Lagisza") to 582.8 mg/kg (the park Zamkowa hill) in Bedzin and from 95.5 (Wiosenna (Staw) to 945.95 mg/kg (park Grabek) in Czeladz. Pb and Cd content in soil was on a comparable level in both towns. Pb content in soil sample varied from 61.5 (power plant) to 219.7 mg/kg (Sw. Dorota hill) in Bedzin and as 30 Wiosenna (Staw) to 283.2 mg/kg (Borzecha hill) in Czeladz. The highest

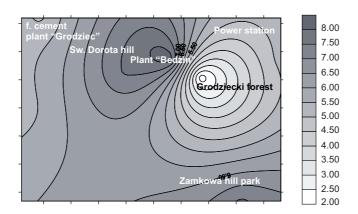


Fig. 1. Pb contamination in Bedzin based on metal content in birch leaves [mg/kg d.m.]

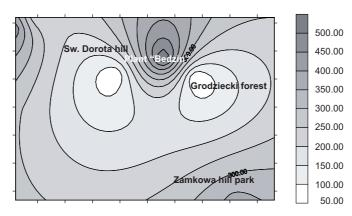


Fig. 2. Zn contamination in Bedzin based on metal content in birch leaves [mg/kg d.m.]

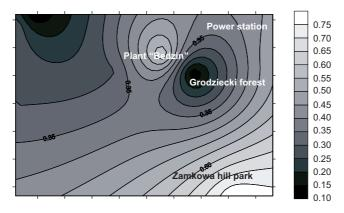


Fig. 3. Cd contamination in Bedzin based on metal content in birch leaves [mg/kg d.m.]

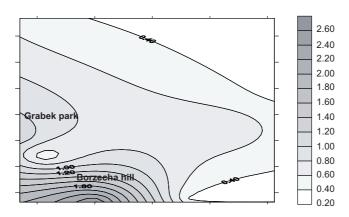


Fig. 4. Cd contamination in Czeladz based on metal content in leaves of birch [mg/kg d.m.]

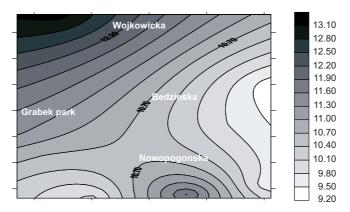


Fig. 5. Pb contamination in Czeladz based on metal content in leaves of birch [mg/kg d.m.]

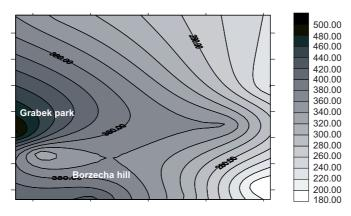


Fig. 6. Zn contamination in Czeladz based on metal content in leaves of birch [mg/kg d.m.]

concentration of Cd was found in Sw. Dorota hill (21.3 mg/kg) and the lowest 4.4 mg/kg (former cement plant) in Bedzin. Cd concentration in soil samples in Czeladz ranged from 14.1 (park Grabek) to 1.55 mg/kg Wiosenna (Staw) (Table 1, 2) [16, 17].

Table 1
Zn, Pb and Cd content, organic matter content and pH value in soil samples (upper layer) in Bedzin

	Zn	Pb	Cd	Organic matter content	pH value
Former mine Grodziec	$184.1 \pm 21 \text{ a}$	$180.7 \pm 17 \text{ a}$	11.9 ± 0.9 a	9.1 ±0.2 a	$7.6 \pm 0.02 \text{ a}$
Sw. Dorota hill	$825.3\pm32\ b$	$219.7 \pm 12 \text{ b}$	$21.3\pm0.3\;b$	$4.1 \pm 0.2 \ b$	$7.7 \pm 0.03 \text{ b}$
Grodziecki forest	$128.3\pm26~c$	$179.9 \pm 15 \text{ a}$	$9.4\pm0.5~c$	$3.6 \pm 0.04 \text{ c}$	$7.2 \pm 0.04 \text{ c}$
Rozkowka park	$149.2\pm31~c$	$166.2 \pm 16 \text{ ad}$	$5.8 \pm 0.9 \; d$	$7.1 \pm 0.02 \text{ d}$	$7.3 \pm 0.01 \text{ c}$
Plant "Bedzin"	$181.3 \pm 36 \text{ a}$	$181.6 \pm 13 \text{ a}$	$6.8 \pm 0.8 de$	$4.8 \pm 0.3 \text{ e}$	$7.3 \pm 0.05 \text{ c}$
Power plant "Lagisza"	$60.5\pm29~d$	$61.5 \pm 12 \text{ c}$	12.4 ± 1 a	$3 \pm 0.09 \text{ f}$	$6.8 \pm 0.02 \; d$
Former cement plant "Grodziec"	164.3 ± 21 b	149.2 ± 14 d	4.4 ± 1.5 d	$6.4 \pm 0.02 \text{ g}$	7.5 ± 0.01 a
Zamkowa hill park	$582.8 \pm 30 \text{ e}$	198.6 ± 17 a	$4.6 \pm 0.9 \; d$	$7 \pm 0.04 \text{ d}$	$7.3 \pm 0.04 \text{ c}$

Values with the same letter are statistically the same for p < 0.05.

Table 2

Zn, Pb, Cd content, organic matter content and pH value in soil samples (upper layer) in Czeladz

	Zn	Pb	Cd	Organic matter content	pH value
Wojkowicka	$257.4 \pm 0.12a$	87.14 ± 6.25 a	$3.78 \pm 0.1a$	$4.4 \pm 0.1 \text{ a}$	$7.43 \pm 0.03 \text{ a}$
Bedzinska	$510.6 \pm 1.6b$	$181.2 \pm 5.51 \text{ b}$	$6.6 \pm 1.6 \text{ b}$	$9.03 \pm 1.02 \text{ b}$	7.56 ± 0.1 ab
Park Kosciuszki near Katowicka street	$353.95 \pm 0.12 \text{ c}$	91.76 ± 18.51a	$3.85 \pm 0.12 \text{ a}$	5.45 ± 0.13 c	$7.3 \pm 0.05 \text{ a}$
Park Grabek	$945.95 \pm 0.16 \text{ d}$	$280.2 \pm 6.08 \text{ c}$	14.1 ± 0.16 c	$7.65 \pm 0.7 \text{ b}$	$6.61 \pm 0.1 \text{ c}$
Borzecha hill	731.55 ± 0.10 e	$283.2 \pm 5.38 \text{ c}$	$8.56 \pm 0.11 d$	$7.97 \pm 0.22 \text{ b}$	$7.03 \pm 0.11 \text{ d}$
(Wiosenna) Staw	$96.5 \pm 0.17 \text{ f}$	$30.025 \pm 6.9 \text{ d}$	1.55 ± 0.17 e	$3.12 \pm 0.51d$	7.26 ± 0.02 e
Nowopogonska	$642.05 \pm 0.32 \text{ g}$	119.85 ± 0.2 e	$5.29 \pm 0.32 \text{ b}$	$5.31 \pm 0.3 \text{ c}$	$7.4 \pm 0.1 \text{ ab}$
Park near Mickiewicza street	299.45 ± 0.04 h	$86.88 \pm 2.05 \text{ a}$	$3.81 \pm 0.043 \text{ a}$	3.06 ± 0.44 d	7.7 ± 0.1 b

Values with the same letter are statistically the same for p \leq 0.05.

The surface accumulation of heavy metals is characteristic of aerial deposition of metal particulates [7]. Heavy metal concentrations in the upper layer of soil which were much higher than the results obtained in this study were found in the soil samples from Piekary Slaskie (6–143 mg/kg Cd, 378–2465 mg/kg Pb, 2730–8725 mg/kg Zn). The loads of metals in the soils in Piekary Slaskie have increased during some decades because of the pollution from the mine and the lead zinc smelter. The obtained concentrations of Zn, Cd and Pb in the top soil were higher or on a comparable level to

the content, which were found around steelworks KH "Katowice" in Dabrowa Gornicza in the vicinity of the investigated cities (Zn 40–120 mg/kg, 2–3 mg/kg Cd, 38–62 mg/kg Pb) [5, 7]. Wyzgolik noted similar or higher soil contamination results in Dabrowa Gornicza for 100–1000 Zn mg/kg [18]. The results of the metal concentration in the nature reserves "Las Murckowski" and "Ochojec" in Katowice were similar to the results obtained in the previous study (144–230 Zn, 115–150 Pb, 5,5–10 Cd mg/kg) [8]. Zn content in soil upper layer in most investigated stands in Czeladz and Zamkowa hill park and Sw. Dorota hill in Bedzin were higher than the level considered as permitted (300 mg/kg). Pb and Cd concentrations determined in our investigations exceed the acceptable metal concentrations for soil (100 mg/kg Pb, 4 mg/kg Cd) in most stands in Bedzin and in a half of the investigated stands in Czeladz [19, 20]. The soil pH in the studied cities were above 7 (see Table 1, 2). The sorption of Pb, Cd and Zn increases with increasing alkaline value and pH > 6.5 influenced the immobilizing action of Pb and Cd on the forms weakly dissolvable [7]. At pH value about 7 the influence of pH on heavy metals binding by organic matter is very strong [21].

The content of heavy metals in the leaves of birch was presented by means of isolines in the Figures 1-6. The Zn content noted in birch, Betula pendula Roth leaves ranged from 49,4–556 mg/kg d.m. in Bedzin and 178–506.75 mg/kg d.m. in Czeladz (Fig. 1–6). The Pb content in birch leaves ranged from 4.9–7.6 in Bedzin and 9.7–13.21 mg/kg d.m. in Czeladz. The Cd content in birch leaves was below 0.5 in most investigated stands in Bedzin and Czeladz (Fig. 1-6) [16, 17]. This study showed that the Zn concentrations noted for birch leaves were in the range (100-400 mg/kg d.m.) considered as toxic [22]. The Pb and Cd concentrations observed for birch leaves did not exceed toxical levels for plant tissues (5-30 mg/kg d.m. Cd, 30-300 Pb). Lead, cadmium and zinc concentration in birch leaves was the highest in the places in the vicinity of the emitter (non-ferrous plant "Bedzin") 556.3 mg/kg d.m. Zn, 6.2 mg/kg d.m. Pb, 0.35 mg/kg d.m. Cd or in the places which are near the roads – Zamkowa hill park in Bedzin 371 mg/kg d.m. Zn, 7.6 mg/kg Pb, 0.8 mg/kg Cd and in Czeladz Wojkowicka street (332.9 Zn, 13.21 mg kg d.m. Pb, 0.43 mg/kg d.m. Cd, Nowopogonska street 178.7 mg/kg d.m Zn, 9.7 Pb, 0.35 mg/kg d.m. Cd). Elevated concentration of Zn (506.75 park Grabek in Czeladz and 435.2 mg kg d.m. former coal mine "Grodziec" in Bedzin) was observed in the vicinity of former coalmines. Reiman et al investigated Cd, Zn and Ni in the leaves of birch (the contents were 0.13, 88.9, 109 respectively). Baycu et al in leaves of the investigated trees in Istambul noted Cd concentration between 0-1.33, Zn concentration 17.47-592.6 and Pb 3.99-34.4 mg/kg d.m. [23]. Lukasik et al [6] observed that Pb concentrations ranged as 13 in Sycamore Maple (Acer pseudoplatanus L.) to 53 mg/kg d.m. in Black Locust (Robinia pseudoacacia L.), Zn concentration ranged from 141 to 275 mg/kg d.m. and Cd concentrations were below 1 mg/kg d.m. in the tree leaves in Piekary Slaskie. Zn contents in birch (B. pendula Roth.) leaves in this study were on a comparable level to the results for this plant leaves in the vicinity of steelwork HK "Huta Katowice" [5, 7].

Heavy metals may be accumulated by plants from the air and soil. Our study confirmed the statement that leaf tissues may reflect the input of elements near emission sources because plants interact with their local environment [23]. As reported by Ross,

aerial sources of metals can contribute > 90 % of Pb, > 80 % Zn present in the leaves of various plants [24]. A positive (not statistically significant) correlation between Zn, Cd and Pb content in soil and in leaves was found in Bedzin and Czeladz.

Conclusions

Biological responses (eg heavy metal bioaccumulation) allow for estimating the level of pollutants and their impact on biological receptors. It was shown that Pb in the plants and soil samples tends to increase as traffic density increases (eg Zamkowa hill park, Sw. Dorota hill; Wojkowicka, Nowopogonska streets). It was suggested that the concentrations of the investigated metals in plants and soils in the industrial regions depend on the traffic and on the pollutants coming from neighbouring industrial sources (eg non-ferrous plant "Bedzin", power station "Lagisza", former mine, cement plant "Grodziec").

References

- [1] Valerio F., Brescianini C., Lastraioli S. and Coccia S.: Metals in leaves as indicators of atmospheric pollution in urban areas. Int. J. Environ. Anal. Chem. 1988, 37, 245–251.
- [2] Al-Alawi M. and Mandiwana K.: The use of Aleppo pine needles as biomonitor of heavy metals In the atmosphere. J. Hazard. Mater. 2007, 148, 43–46.
- [3] Tomasevic M., Rajsic S., Dordevic D., Tasic M, Krstic J. and Novacovic V.: Heavy metals accumulation in tree leaves from urban areas. Environ. Chem. Lett. 2004, 2, 151–154.
- [4] Nadgórska-Socha A., Kafel A. and Gospodarek J.: Heavy metals in leaves and physiological responses of Philadelphus coronarius L. in urban and in unpolluted area. Scripta Facultatis Rerum Natural. Univ. Ostraviensis, CZ 2008, 186, 278–284.
- [5] Mirek Z., Piękoć-Mirkowa H., Zając A. and Zając M.: Flowering plants and pteridophytes of Poland. A checklist. Szafer Institute of Botany, PAS. Kraków 2002.
- [6] Łukasik I., Palowski B. and Ciepał R.: Lead, cadmium and zinc contents in soil and in leaves of selected tree and shrub species grown in urban parks of Upper Silesia. Ecol. Chem. Eng. 2002, 9(4), 431–439.
- [7] Łukasik I.: Effect of heavy metals on the chlorophyll concentration in some plants around Steelworks KH "Huta Katowice". Ecol. Chem. Eng. 2003, 10(3–4), 265–273.
- [8] Ciepał R., Palowski B., Łukasik I. and Nadgórska-Socha A.: Heavy metals and sulphur in the soil of nature reserves of Katowice. Ecol. Chem. Eng. 2007, 14(1), 41–46.
- [9] Celik A., Kartal A., Akdogan A. and Kaska Y.: Determining the heavy metal pollution in Denizli (Turkey) by using Robiniopseudo-acacia L., Environ. Int. 2005, 31, 105–112.
- [10] Tokarska-Guzik B., Rostański A. and Klotz S.: Roślinność haldy pocynkowej w Katowicach Welnowcu. Acta Biologica Silesiana. Florystyka: geografia roślin. 1991, 36(19), 94–101.
- [11] Bugała W., Chylarecki H. and Bojarczuk T.: Dobór drzew i krzewów do obsadzania ulic i placów w miastach z uwzględnieniem kryteriów rejonizacji. Arboretum Kórnickie 1984, 29, 35–62.
- [12] Łukasiewicz A. and Łukasiewicz Sz.: Rola i kształtowanie zielenie miejskiej, Wyd. Nauk. UAM. Poznań
- [13] Sperka J.: *Dzieje Będzina w XIV–XV w.*, [in:] Będzin przez wieki 1358–2008, t. 2, Muzeum miejskie, Będzin 2008, pp. 123–185.
- [14] Leśniok M.: Warunki klimatyczne i zanieczyszczenie powietrza, [in:] Będzin przez wieki 1358–2008, t. 1, Muzeum miejskie. Będzin 2008, pp. 103–122.
- [15] Ostrowska A., Gawliński S. and Szczubiałka Z.: Metody analizy i oceny właściwości gleb i roślin. Instytut Ochrony środowiska. Warszawa 1991, pp. 334–340.
- [16] Szałas J.: Stopień obciążenia metalami ciężkimi i siarką miasta Czeladź na podstawie analizy chemicznej gleby, liści oraz ściółki Betula pendula i Acer platanoides. Praca magisterska. Uniwersytet Śląski, Katowice 2008.

- [17] Kulaj K.: Kumulacja metali ciężkich i siarki w liściach, ściółce wybranych gatunków drzew oraz w glebie na terenie miasta Będzina. Praca magisterska. Uniwersytet Śląski, Katowice 2008.
- [18] Wyżgolik B., Karweta S. and Surowiec E.: Availability of heavy metals in soil of Dąbrowa Górnicza to plants. Archiv. Environ. Protect. 2002, 28(2), 43–44.
- [19] Migaszewski Z.M. and Gałuszka A.: Zarys geochemii środowiska. Wyd. Akad. Świetokrzyskiej. Kielce 2003.
- [20] Terelak H., Stuczyński T., Motowicka-Terelak T. and Piotrowska M.: Zawartość Cd, Cu, Ni, Pb, Zn, S w glebach województwa katowickiego i Polski, Arch. Environ. Protect. 1997, 23(2–3), 169–175.
- [21] Badora A.: Wpływ pH na mobilność pierwiastków w glebach. Zesz. Probl. Post. Nauk Roln., 2002, 482, 21–36.
- [22] Kabata-Pendias A. and Pendias H.: Biogeochemia pierwiastków śladowych. PWN. Warszawa 1999.
- [23] Baycu G., Tolunay D., Oezden H. and Guenenebakan S.: *Ecophysiological and seasonal variations in Cd, Pb, Zn and Ni concentrations in the leaves of urban deciduous trees in Istanbul*, Environ. Pollut. 2006, **143**, 545–554.
- [24] Ross S.M.: Toxic metals: fate and distribution in contaminated ecosystems, [in:] Ross S.M. (ed.), Toxic metals in soil-plant systems. John Wiley, Chichester, 1994, pp. 189–243.

BIONDYKACJA ZANIECZYSZCZENIA METALAMI CIĘŻKIMI BĘDZINA I CZELADZI

Katedra Ekologii, Wydział Biologii i Ochrony Środowiska Uniwersytet Śląski w Katowicach

Abstrakt: Jako jedną z metod identyfikacji zanieczyszczonych powierzchni podaje się analizę koncentracji metali ciężkich w liściach roślin. Oznaczano zawartość metali ciężkich Zn, Pb i Cd w liściach brzozy brodawkowatej Betula pendula Roth. pospolitego gatunku występującego w parkach i terenach poprzemysłowych w Polsce. Próbki gleby i liści brzozy pobierano we wrześniu 2007 r. z mniej i bardziej zanieczyszczonych miejsc miasta Czeladzi i Bedzina (województwo śląskie, Polska południowa, 8 stanowisk dla każdego miasta). Mierzono zawartość Zn, Pb, Cd w liściach oraz wierzchniej warstwie gleby (0–10 cm). Stwierdzono podobne zanieczyszczenie Zn, Pb i Cd dla badanych miast. Zawartość Cd i Pb w liściach brzozy była poniżej zakresu stężeń uznawanego za toksyczny dla roślin. Tylko koncentracje Zn na kilku stanowiskach były większe od uznawanych za toksyczne. Dla większości stanowisk badawczych Bedzina stwierdzona w glebie zawartość Pb i Cd była powyżej stężeń uznanych za dopuszczalne.

Słowa kluczowe: metale ciężkie, Betula pendula, zanieczyszczenie